Week

Smart Activities



Day 1 Week 35

The Science of Fall (Part I)

Materials: internet access, website:

https://youtu.be/xB2DiiAOpCg **Preparation:** Preview video.

Instructions:

- 1. Say, "We are going to watch a video about autumn!"
- Ask questions about the video, ex: "What is chlorophyl?" "Name trees that stay green all vear round?"



Fall Harvest Bringing in Food (Part I)

by Martha E.H Rustad

Materials: internet access, website: https://youtu.be/SJvyZJLUpEM
Preparation: Preview video.

Instructions:

- 1. Enjoy this wonderful story about harvest.
- 2. Ask questions about the story, ex: "What things hurt growing plants?" "What types of foods are picked from orchards?"



Fall Patterns (Part I)

Materials: glue stick, scissors, Fall Leaves


worksheet

Preparation: Gather materials. Print

worksheet.

Instructions:

- Say, "We are going to do a pattern cut and paste activity!"
- 2. Cut leaves and place in appropriate area to complete patterns.
- 3. Praise all efforts.
- 4. Save worksheet for an upcoming activity.



Line Jump Workout Day 1

Materials: painters' tape, internet access, website:

https://youtu.be/LWQxUoHtoVo

Preparation: Preview video. Create or find an open area. Peel off a piece of tape 2 feet in length and place on the floor.

Instructions:

- Say, "We are going to do a jumping activity."
- 2. Watch movements carefully.
- 3. Enhance activity by taking turns.





Day 2 Week 35

The Science of Fall (Part II)

Materials: internet access, website: https://youtu.be/xB2DiiAOpCq

Preparation: Preview video.

Instructions:

1. Watch the video again with your child.

Ask questions about the video, ex: "What are the different colors in leaves called?" "Why do leaves fall from trees?"



Fall Harvest Bringing in Food (Part II)

by Martha E.H Rustad

Materials: internet access, website: https://youtu.be/SJvyZJLUpEM
Preparation: Preview video.

Instructions:

- 1. Continue to enjoy this story about harvest.
- 2. Ask questions about the video, ex: "What happens to plants during autumn?" "What is the name of the fall festival in Korea?"




Fall Patterns (Part II)

Materials: crayons, Fall Leaves Worksheet **Preparation:** Gather materials and Fall Leaves worksheet from yesterday's activity.

Instructions:

- 1. Say, "We are going to create AB patterns!"
- Encourage your child to pick two different color crayons for each row and color leaves, ex: Red-blue-red-blue.
- 3. Discuss the pattern prior to coloring.
- 4. Praise all efforts.
- 5. Say, "We are creating AB patterns!"



Time to Move

Materials: internet access, website: https://youtu.be/XXH0EAKzPcM

Preparation: Preview video. Create or find an

open area.

Instructions:

- 1. Say, "We are going to get up and move!"
- 2. Enjoy bouncing and moving to the beat!
- 3. Continue activity if interest remains.





Day 3 Week 35

The Science of Fall (Part III)

Materials: internet access, website: https://youtu.be/xB2DiiAOpCq

Preparation: Preview video.

Instructions:

- 1. Watch the video again with your child.
- Ask questions about the video, ex: "How do squirrels remind themselves of where they stored their food?" "What do unfound and buried acorns grow into?"



The Best Thanksgiving Ever (Part I)

by Teddy Slater

Materials: internet access, website: https://youtu.be/Fbidh3cMn70

Preparation: Preview video.

Instructions:

- 1. Enjoy this wonderful story about a family of turkeys celebrating thanksgiving!
- Ask questions about the video, ex: "Who arrived from Denver late in the night?" "What was the main dish?"



First Sound

Materials: pencil, First Sound worksheet **Preparation:** Gather materials. Print worksheet.

Instructions:

- Say, "We are going write the first sound for objects!"
- 2. Encourage your child to say the name of each object and provide the correct first sound for each.
- 3. Write the correct letter for each object that completes each word. Assist if necessary.
- 4. Praise all efforts.



Line Jump Workout Day 2

Materials: painters' tape, internet access, website:

https://youtu.be/LWQxUoHtoVo

Preparation: Preview video. Create or find an open area. Peel off a piece of tape 2 feet in length and place on the floor.

Instructions:

- 1. Say, "We are going to continue the line jumping activity."
- 2. Watch movements carefully.
- 3. Enhance activity by taking turns.





Day 4 Week 35

The Science of Fall (Part IV)

Materials: internet access, website: https://youtu.be/xB2DiiAOpCg

Preparation: Preview video.

Instructions:

1. Continue watching the video with your child.

2. Ask questions about the video, ex: "What does the word "dissecting" mean?" "How do seeds get from one place to another?"



The Best Thanksgiving Ever (Part II)

by Teddy Slater

Materials: internet access, website: https://youtu.be/Fbidh3cMn70

Preparation: Preview video.

Instructions:

- 1. Continue to enjoy this wonderful story about a family of turkeys celebrating thanksgiving!
- 2. Ask questions about the video, ex: "What was grandpa thankful for?" "Who played the banjo?"



Missing Numbers

Materials: glue stick, scissors, Missing Acorns worksheet

Preparation: Gather materials. Print worksheet.

Instructions:

- 1. Say, "We are going to do a missing numbers activity!"
- 2. Encourage your child to count the numbers in each row.
- 3. After your child identifies the missing numbers, encourage him/her to cut and paste numbers in the correct place.
- 4. Assist if necessary.

Missin	8			
Directions: Cut and pad	to the mis	ting scores in	to each rew.	*
		_	Ш	8
7/9	7		9	•
994			7	
			_	0
7 7		9		1
	Š	36	**	•

A Turkey Dance

Materials: internet access, website:

https://youtu.be/J4-jnIYRx3Q

Preparation: Preview video. Create or find an

open area.

Instructions:

- 1. Say, "We are going to be dancing turkeys!"
- 2. Watch movements carefully and follow along.
- 3. Continue activity if interest remains.





Day 5 Week 35

The Science of Fall (Part V)

Materials: internet access, website: https://youtu.be/xB2DiiAOpCq

Preparation: Preview video.

Instructions:

- 1. Continue watching the video.
- Ask questions about the video, ex: "What type of turkey makes the gobble, gobble sound?" "How can you tell the difference between a hen and a tom turkey?"



'Twas The Night Before Thanksgiving


by Day Pilkey

Materials: internet access, website: https://youtu.be/oxEq-xxGvbo

Preparation: Preview video.

Instructions:

- 1. Enjoy this wonderful story about a great get away!
- 2. Ask questions about the video, ex: "How many children were on the field trip?" "How did the turkeys escape from the farm?"



Word Search

Materials: pencil, Thanksgiving Word Search **Preparation:** Gather materials. Print word search.

Instructions:

- 1. Say, "We are going to do a word search activity!"
- 2. Encourage your child to look for the specified words. Assist if necessary.



Turkey Dance

Materials: internet access, website: https://youtu.be/KbDlv4U0qqY


Preparation: Preview video. Create or find an open area.

Instructions:

- 1. Say, "We are going to do the turkey dance!"
- 2. Watch movements carefully and follow along.
- 3. Continue activity if interest remains.







First Sound Worksheet

Name			

Write the first sound



Directions: Look at the picture and write in the missing beginning sound to finish the word

finish the word.				
		1620		
urkey	= umpkin	ock		
		B		
ayflower	ilgrim	orn		
cdrecrow	ashed Potatoes	ie		

Name Missing Acorns Directions: Cut and paste the missing acorns into each row.	
Directions: Cut and paste the missing acorns into each row.	
1 3	
7 9	
7417	
7 9	2
A Company of Company o	8

ROCTN Ν C G N TUFFIN S G R I K M U Ρ Ν Р S S Н J U Α Н Q KEY Н T U R corn gravy pumpkin squash stuffing turkey