5 YEAR OLD Week

Smart Activities



Day 1 Week 32

Manners with Cookie

Monster

Materials: internet access, website: https://youtu.be/BjWd2-Y5stY

Preparation: Preview video. **Instructions:**


- Say, "We are going to watch a video about manners."
- Ask questions about the video, ex: "What was Cookie Monster worried about?" "What are some good manners you have at the table?"



Writing the Letter Tt

Materials: pencil, T is For Truck template **Preparation:** Print template. Gather materials. **Instructions:**

- 1. Say, "We are going to write the letter Tt."
- 2. Model the formation of how to write letter Tt.
- 3. Encourage your child to write upper and lowercase Tt.
- 4. Praise for effort.



Manners at the Table

by Carrie Finn Materials: internet access, website:

https://youtu.be/tD9UjEyyPjs

Preparation: Preview video. **Instructions:**

- 1. Enjoy this wonderful story about table manners.
- Ask questions about the video, ex: "What do we use to wipe our mouths?" "Do we take small or big bites when eating our food?"



Yoga with a Story

Materials: workout mat, internet access, website:

https://youtu.be/40SZl84Lr7A

Preparation: Preview video. Find or create an open area.

Instructions:

- 1. Say, "We are going to do yoga exercises with a story!"
- 2. Follow instructions carefully while listening to the story.
- 3. Enjoy getting fit with a story!





Smart Activities

Day 2 Week 32

Table Manners (Part I)

Materials: internet access, website: https://youtu.be/mgZeziVUsZ0

Preparation: Preview video. Instructions:


- 1. Say, "We are going to watch a video about proper table manners."
- 2. Ask questions about the video, ex: "What do we not pick at the table? Why?" "Why do we take small bites of food when eating?"



Writing the Letter Tt

Materials: pencil, Tt Match template Preparation: Print template. Gather materials. Instructions:

- 1. Say, "We are going to match the picture with the word."
- 2. Encourage your child to sound out each word. Assist if necessary.
- 3. Encourage him/her to draw a line from the picture to the correct word.
- 4. Praise for effort.




Manners are not for Monkeys (Part I)

Materials: internet access, website: https://youtu.be/zjpEUQGOUk4

Preparation: Preview video.

Instructions:

- 1. Enjoy this wonderful story about monkeys with good manners.
- 2. Ask questions about the video, ex: "Why was the mother monkey upset?" "Did the little monkeys like to screech? Why?"



Turkey Pumpkin Workout (Part I)

Materials: workout mat, internet access, website:

https://youtu.be/ bZGO8JIaas

Preparation: Preview video. Find or create an open area.

- 1. Say, "We are going to do a workout to the letters in turkey and pumpkin!"
- 2. Follow instructions carefully.
- 3. Enjoy getting fit for the holidays!





Day 3 Week 32

Table Manners (Part II)

Materials: internet access, website: https://youtu.be/mgZeziVUsZ0

Preparation: Preview video. Instructions:


- 1. Say, "We are going to watch a video about proper table manners."
- 2. Ask questions about the video, ex: "How should we sit at the table?" "Where do you place the napkin before you eat?"



Counting Apples

Materials: pencil, Apple Addition worksheet Preparation: Print template. Gather materials. Instructions:

- 1. Say, "We are going to add apples."
- 2. Remind your child that when we add, we get more.
- 3. Read the number sentence. Ex: Say, "Two plus one equals." Touch numbers while reading.
- 4. Encourage your child to read the number sentence, add objects, and write the correct answer for each problem.
- 5. Praise for effort.



Manners are not for Monkeys (Part II)


Materials: internet access, website:

https://youtu.be/zjpEUQGOUk4

Preparation: Preview video.

Instructions:

- 1. Enjoy this wonderful story about monkeys with good manners.
- 2. Ask questions about the video, ex: "What did the monkeys learn from watching the children?" "Why was the mother monkey's ear hurting?"



HIIT Workout

Materials: workout mat, internet access, website:

https://youtu.be/fomkRYcl mo

Preparation: Preview video. Find or create an open area.

- 1. Say, "We are going to do an interval training workout!"
- 2. Follow instructions carefully.
- 3. Enhance activity by joining your child!





Day 4 Week 32

Signing Polite Words (Part I)

Materials: internet access, website: <u>https://youtu.be/o1WJnbJDTS0</u>

Preparation: Preview video.

Instructions:

- 1. Say, "We are going to watch a video about proper manners."
- 2. Ask questions about the video, ex: "Why did Peter think Ms. Harris was grumpy?"
- 3. Encourage your child to practice signing polite words from the video.



Sorting Objects

Materials: glue stick, scissors (child), Letter Sort worksheet Preparation: Print template. Gather materials. Instructions:

- 1. Say, "We are going match the objects with the letter it begins with."
- 2. Ask your child to say the name of each object and what letter it begins with.
- 3. Encourage your child to cut out each picture and paste it under the correct letter.
- 4. Praise for effort.



The Berenstain Bears Forget Their Manners (Part I)

by Stan and Jan Berenstain

Materials: internet access, website: https://youtu.be/pXz5meA2Ers

Preparation: Preview video.

Instructions:

- 1. Enjoy this wonderful story about a family forgetting how to use their manners.
- 2. Ask questions about the video, ex: "At the beginning what did mama bear try to do to correct their manners?" "What were some bad manners that needed correction?"



Turkey Pumpkin Workout (Part II)

Materials: workout mat, internet access, website:

https://youtu.be/_bZGO8JIaas

Preparation: Preview video. Find or create an open area.

- 1. Encourage your child to join you.
- 2. Follow instructions carefully.
- 3. Enhance activity by joining your child!





Day 5 Week 32

Signing Polite Words (Part II)

Materials: internet access, website: https://youtu.be/o1WJnbJDTS0 Preparation: Preview video.

Instructions:

- 1. Ask questions about the video, ex: "How did Peter ask for lunch?" "Why was Chris treated differently by Mrs. Harris?" "How do you ask for something that need?"
- 2. Encourage your child to practice signing polite words from the video.



Politeness Plan

Materials: construction paper, marker, pencil **Preparation:** Gather materials. **Instructions:**

- 1. Say, "We are going to discuss proper manners and create a politeness plan!"
- 2. Discuss manners that you and your child would like to improve and create a plan.
- 3. After creating your plan, put into action. See if everyone improves in using their manners.
- 4. Praise for effort.



The Berenstain Bears Forget their Manners (Part II)

by Stan and Jan Berenstain

Materials: internet access, website: <u>https://youtu.be/pXz5meA2Ers</u>

Preparation: Preview video.

Instructions:

- 1. Continue to enjoy this wonderful story about a family forgetting how to use their manners.
- 2. Ask questions about the video, ex: "What was the consequence for name calling?"



HIIT Workout (Part II)

Materials: workout mat, internet access, website:

https://youtu.be/fomkRYcl_mo

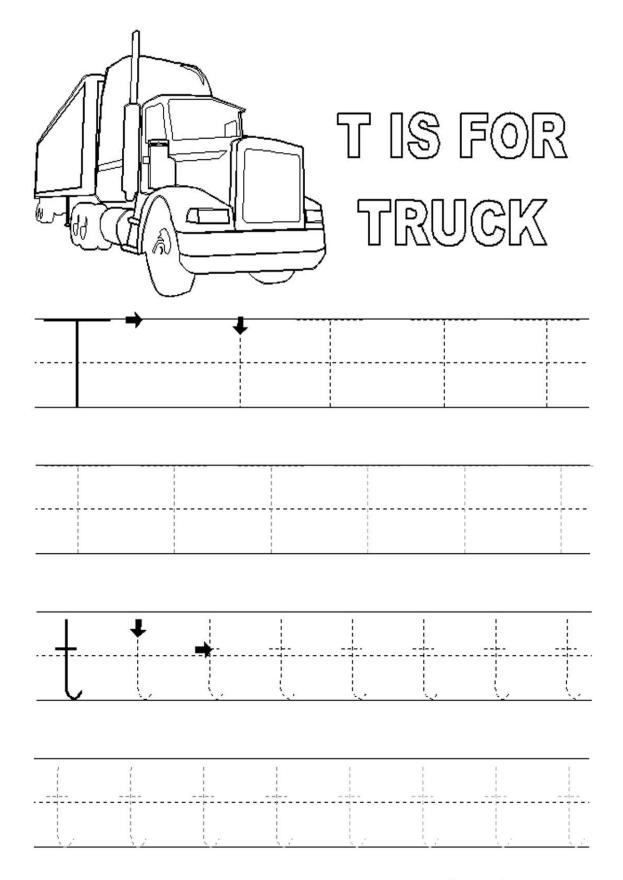
Preparation: Preview video. Find or create an open area.

- 1. Encourage your child to join you.
- 2. Follow instructions carefully.
- 3. Enhance activity by joining your child!






T is for Truck Template




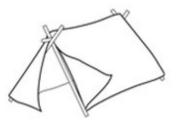
Realistic Coloring Pages.Com

Name:












truck

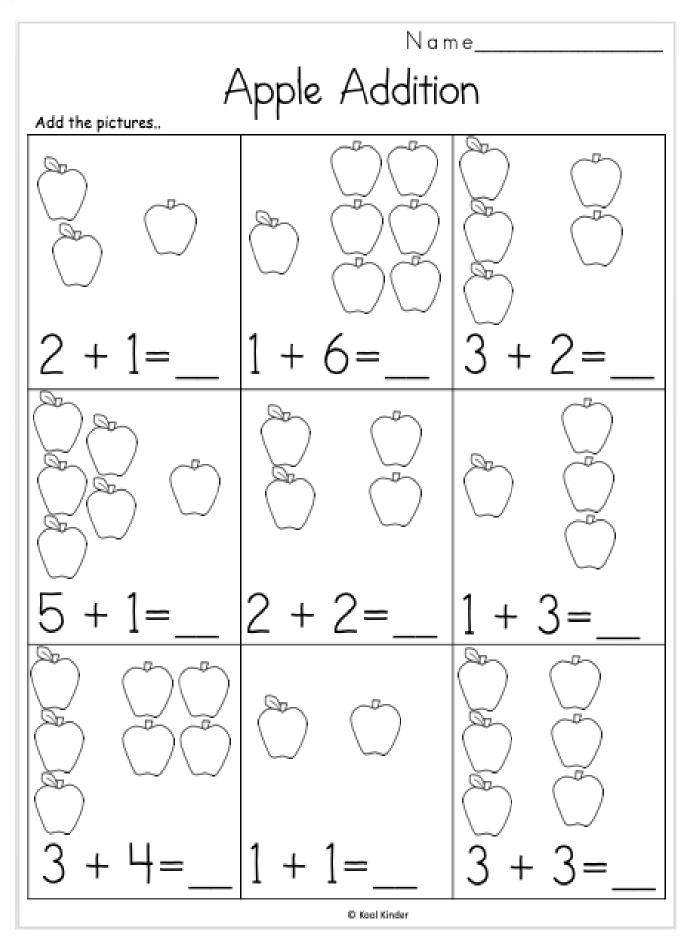
tie

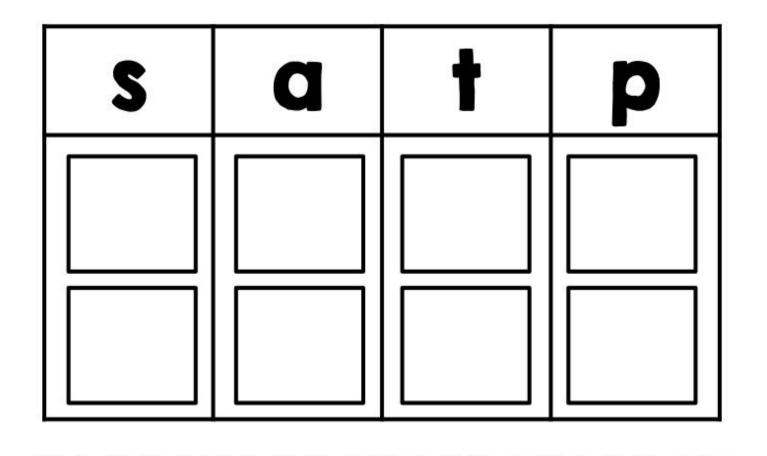
tree


turtle



twistynoodle.com







-