Week

Smart Activities



Day 1 Week 38

Yoga Exercise: Making Cake Stretches

Materials: internet access, website: https://youtu.be/J1Hs9MTJ7L4
Preparation: Preview video.

Instructions:

1. Watch the video with your child.

2. Turn on the video and follow along with the instructor on making a cake.



Pete The Cat and the Missing Cupcakes


by Kimberly and James Dean

Materials: internet access, website: https://youtu.be/twwz9MOEzq4
Preparation: Preview video.

Instructions:

1. Listen to the read aloud story with your child.

2. Ask questions, ex: "What happened to the cupcakes?" "Who took the cupcakes?" "Who took the cupcakes?"



Cupcake Decoration

Materials: baking cup liner, glue stick, construction paper, scissors, markers, sequins or cutouts

Preparation: Cut a cupcake shape out of the construction paper.

Instructions:

- 1. Show your child the cupcake liner and supplies.
- 2. Next, talk about how a cupcake looks and smells. Encourage him/her to glue the liner and the top of the cupcake on the paper.
- 3. Now, let your child create his/her cupcake.



Sign Language "Happy"

Instructions:

- Say, "Let us learn to say 'happy' using our hands."
- 2. Demonstrate and then have your child make the sign.





Day 2 Week 38

Lollipop Match

Materials: Lollipops template, scissors **Preparation:** Print template and cut apart

pictures.

Instructions:

- 1. Show your child the lollipop pictures.
- 2. Say, "I want you to match up the lollipop pictures."
- 3. Then encourage your child to identify the various colors.



The Lemon Lime Lollipop

by Dale Knapp

Materials: internet access, website: https://youtu.be/Wq-k0VoY2f4

Preparation: Preview video.

Instructions:

- 1. Listen to the read aloud story with your child.
- 2. Ask questions, ex: "What color were the lollipops?" "What happened to the lemon lime lollipop?"
- 3. Discuss how our differences make us special.



Jumping Exercising


Materials: internet access, website: https://youtu.be/kcQJDpj5TSY

Preparation: Preview video. Find an open, safe

area.

Instructions:

- 1. Watch the video with your child.
- 2. Have your child follow the directions in the video jumping and lying down.



Sign Language "Happy"

Instructions:

- Say, "Let us learn to say 'happy' using our hands."
- 2. Demonstrate and then have your child make the sign.





Day 3 Week 38

Walking the Circle Donut

Materials: painters' tape, age-appropriate

music (lively)

Preparation: Tape a circle on the floor.

Instructions:

- 1. Show your child the circle. Ask him/her, "What shape is a donut?"
- 2. Tell your child that you are going to play music and he/she is to walk around the circle.
- 3. When you say "reverse," have your child turn around and go the other way.




If You Give A Dog A Donut

by Laura Numeroff

Materials: internet access, website: https://youtu.be/bBGdYKvJ2cY
Preparation: Preview video.

Instructions:

- 1. Listen to the read aloud story with your child
- 2. Ask questions, ex: "What happens if you give a dog a donut?" "What does the dog want to drink with his donut? "Is the dog happy?" (sign "happy")



The Color is Red

Materials: paper, red crayon **Preparation:** Gather materials.

Instructions:

- 1. Tell your child that he/she gets to draw anything using the red crayon.
- 2. Give your child paper and the crayon. Ask him/her about what he/she is drawing.



Sign Language "Happy"

Instructions:

- Say, "Let us learn to say 'happy' using our hands."
- 2. Demonstrate and then have your child make the sign.





Day 4 Week 38

The Duckling Gets a Cookie


by Mo Willems

Materials: internet access, website: https://voutu.be/Td1oJNPUf-E

Preparation: Preview video.

Instructions:

- Listen to the read aloud story you're your child
- 2. Ask questions, ex: "Who got the cookie?" "Who wanted the cookie?" "What did the duck give the pigeon?" "What didn't he want in his cookie?"



Clipping and Unclipping

Materials: Duck and Pigeon template, scissors, glue stick, cardstock, clothespins

Preparation: Print template on cardstock. Cut out. Glue the duck and pigeon on the clothespins.

Instructions:

- 1. Show your child the duck and pigeon. Discuss the story.
- 2. Encourage your child to pinch the clothespin of the duck and pigeon. Then tell him/her it is his/her job to choose and pick up the cookies he/she thinks each would like using the clothespins.



1 2 What Shall We Do?

Materials: internet access, website:

https://youtu.be/IIBH9FMYX1I **Preparation:** Preview video.

Instructions:

- 1. Watch the video with your child.
- 2. Sing, count, and sign along with the video.



Sign Language "Happy"

Instructions:

- Say, "Let us learn to say 'happy' using our hands."
- 2. Demonstrate and then have your child make the sign.





Day 5 Week 38

Cake Race

Materials: spoon, large bowls, cotton balls **Preparation:** Locate an open area. Place cotton balls in one bowl. Set bowls apart from each other.

Instructions:

- 1. Show your child the bowls and spoon.
- Say, "You are going to take the spoon and place a cotton ball on it. Walk or run to the other bowl without letting the cotton ball fall."
- 3. Have your child place the cotton ball in the bowl and repeat until all cotton balls have been moved.



Spot Bakes a Cake


by Eric Hil

Materials: internet access, website: https://youtu.be/v7011w6vQiY

Preparation: Preview video.

Instructions:

- 1. Listen to the read aloud story with your child.
- 2. Ask, "What did Spot and his mom make?" "Who was the cake for?" "Where did they get the ingredients for the cake?"



Where's Spot?

Materials: stuffed dog, spoon, plastic bowl

Preparation: Gather materials.

Instructions:

- 1. Show your child the different items and tell him/her that you are going to hide them. It will be his/her job to find them.
- 2. Hide the items.
- 3. Once your child has found the items, talk about his/her favorite part of the book.



Sign Language "Happy"

Instructions:

- Say, "Let us learn to say 'happy' using our hands."
- 2. Demonstrate and then have your child make the sign.





Lollipops Template




Lollipops Template



Lollipops Template



Duck and Pigeon Template





Duck and Pigeon Template

